


# Fischer Panda Marine Generators







## "Power - wherever you are" with Fischer Panda

### You will always have sufficient power with a Fischer Panda generator

- · Generator systems from 3 kW to 200 kW
- · Worldwide partners near you
- Very low vibration and quiet installation
- Up to 40 % weight and 60 % space savings possible
- · Parallel operation with multiple generators
- · Integration with yacht's main control systems

Fischer Panda GmbH manufactures compact and quiet diesel generators for marine and vehicle applications. These are sold in over 80 countries worldwide under the trade name "Fischer Panda".

The water-cooled diesel generators from Fischer Panda are renowned worldwide for being innovative, reliable and extremely quiet. The product range includes over two hundred different generators for performance ranges up to 200 kW.

Fischer Panda generators feature an effective water-cooling system and a lightweight compact construction. This ensures Fischer Panda is one of the leaders for mobile super-silent diesel generators. These highly-proven marine and vehicle generators supply power to electrical systems, electric drives and complete mobile energy systems.

### Worldwide distributors and partners

Our worldwide distributors and partners are able to help you to choose the best generator for your requirements.



Company Headquarters in Paderborn, Germany



# Fischer Panda super-silent sound insulation system

### Compact and lightweight design

- · Quiet operation
- · Less space required for installation
- · Can be installed anywhere on-board
- Generator can be fitted in centre of gravity
- Hermetically sealed capsule
- · All connections pre-fitted on capsule

Panda marine generators up to 25 kW are delivered with a GRP sound insulation capsule with "3D" sound insulation material as standard.

For generators from 25 kW and above, the capsule is delivered as a stainless steel version "Metal-Professional Line" (MPL). The MPL sound insulation casing consists of 6-11 parts (depending on the size of the generator) which makes it easier to dismantle and access all areas within. The MPL capsules are also available at an extra cost for generators from 6 kW to 25 kW.

The sound insulation material is available in three different versions depending on application requirements:

"3D" - up to 25 mm thick

"4DS" - up to 40 mm thick

"6DS" - up to 60 mm thick (only MPL)



GRP Sound insulation capsule is standard for generators up to 25 kW.




Stainless-steel sound-insulation capsule "MPL" for generators from 25 kW.

# Dual cooling system of Fischer Panda generators

Fischer Panda has manufactured more than twenty-five thousand marine generators since 1988 with this technology. One of the reasons for the superior efficiency of Panda generators is the very effective cooling system, it ensures that the temperatures inside the sound insulation capsule remain within an acceptable range even in tropical conditions at the same time achieving the best possible sound insulation as free-flowing cooling air is not required.

- Water-cooled windings
- · Dual-circuit cooling
- · No appreciable warming of engine room

Seawater with high salt content and tropical temperatures increase the danger that metal can be affected by galvanic corrosion (Electrolysis). Even a very small current can have a destructive effect. To prevent this, Fischer Panda uses dual-circuit cooling for generator and engine on all Panda generators from 3.2 kW upwards. The engine and generator are cooled by freshwater. Seawater only comes into contact with the heat exchanger, which is manufactured from a high quality alloy (CuNi10Fe).





# High performance AC windings from Fischer Panda

### Single-phase windings

The 230 V 50 Hz, (120/240 V 60 Hz) single phase windings are standard for generators up to 25 kW. A three-phase version should be considered above 12 kW, as the Panda generator permits asymmetrical loads up to 50 % per phase. A Hybrid Power System should also be taken into consideration for small to middle range on-board power systems.

### Three-phase windings

The 400 V AC 50 Hz, (208 V 60 Hz) three-phase winding has the highest level of efficiency and the best qualities. This winding can also supply single-phase AC with the appropriate phase distribution. A three-phase generator should always be chosen above 25 kW (from Panda 30).

### Reliable and durable

The asynchronous generator delivers high standards regarding both operational security and life. The asynchronous generator is often the preferred choice when a high degree of safety and reliability is demanded.

Fischer Panda warrants the rotor, often the most sensitive part of other generator systems, with a lifetime guarantee. Furthermore, the asynchronous generator continues to be the best suited for water-cooling as the copper winding is the only component producing heat via the stator. The electrical generator is warranted with a 5-year guarantee against corrosion.

#### Perfect sine wave

The Panda combines all the advantages of the asynchronous generator with the voltage control of a synchronous generator.

Asynchronous Panda generators supply a particularly clean sine wave and have achieved the best results during numerous tests in this category. This is essential for the smooth running of sensitive electronic devices such as air conditioners, charging devices, laser printers etc.

### Voltage stability with a tolerance of ±3V

Fischer Panda generators have used their own electronic Voltage Control System (VCS) for controlling generator and engine. The engine speed is progressively controlled. This ensures that the output voltage of the asynchronous generator has a tolerance of  $\pm$  3V.

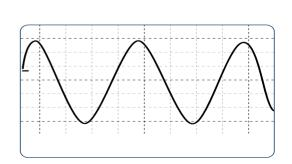


#### All the benefits of the asynchronous generator:

- Overload protection
- Water-cooled
- Short-circuit stability



- Brushless
- Perfect sine wave
- No rotating coils
- No diodes
- Precise control
- No signal noise
- · Highly efficient



The outstanding sine wave of the Fischer Panda generator

### "Perfect Power" iSeries generators

The Panda iSeries generators have been especially designed to be compact, quiet and powerful with up to 30 % weight and space savings! They are ideal for superyacht owners looking for a night generator with low operating sound levels and vibrations. The generators are characterised by their modern, innovative and environmentally friendly inverter technology. iSeries generators using parallel inverters can be connected in parallel without any additional cables and synchronised.

The speed of the diesel engine is adjusted according to the user's changing power requirements while the output voltage always remains constant from the inverter. Variable speed control considerably reduces exhaust emissions and fuel consumption in comparison with a traditional generator with a fixed speed. The maximum speed of the engine is 2800 RPM. The electric load is provided with a constant output voltage of 230 V / 50 Hz or 400 V / 50 Hz via an inverter.





- · Highly efficient maximum energy
- Variable speed load-dependent
- Meets latest emission standards
- Modular design ensures installation flexibility
- · Extremely stable voltage and frequency
- Optional CAN SAE J1939 Interface

### "Compact Power" generators

# Basic Line: Fischer Panda generators without electronic regulation

These Panda generators are ideal for those interested in a favourable price. Basic Line generators are not fitted with electronic speed control. Other major parts: motor, generator, sound insulation casing, and water-cooling are identical to Premium Line models. The voltage tolerance lies within an acceptable range of  $\pm 8$  % (similar to a shore power connection).



The "xControl" management system offers a easy to operate system, a modern and simple system architecture and a modern communication interface. It replaces the current VCS control on Fischer Panda asynchronous generators. Modern data communications and energy systems require that the generator is able to integrate with an existing control and regulation system. With the "xControl", Fischer Panda offers an extremely powerful and user-friendly generator control system. Through intelligent communication of three main system components (digital panel, connection box and control unit), a reliable operation of the generator is ensured.





### "Hybrid Power" generators (AC indirect)

### AGT-DC Line: Fischer Panda battery charging generators

Fischer Panda battery charging generators produce direct current and generally function as part of a Hybrid Power System. Battery levels are monitored and automatically charged by the generator. An inverter supplies energy to the 230 V consumers on-board. These systems are ideal for typically varying power demands which do not require a generator to constantly run throughout the day.





### Fischer Panda generators - easy to use and operate

Fischer Panda panels allow the generator to be operated from another location onboard. Important operating information is displayed. Options are available for connecting panels in parallel or with a slave panel. The generator can then be operated from multiple locations for even more flexibility. A panel can be installed in the cabin and another panel can be installed on the flybridge or in the engine room.



Panel P4 Control for Panda 4000s.Neo PMS generator



*iControl panel for*"Perfect Power" iSeries Generators



Digital panel for "Compact Power" xSeries AC generators and "Hybrid Power" DC generators



### **Features of fpControl Panel**

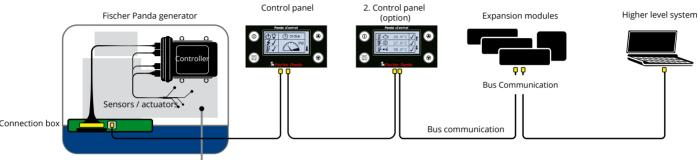
- Automatic start contact to start and stop the generator in addition to the start / stop button
- Operating temperature range from -20 °C to +50 °C.
- Display resolution: 128 x 64 pixels
- Integrated display heater
- Integrated buzzer for the acoustic output of warnings and errors.
- Each »fpControl CP-G« can also be used as a slave panel and as an update panel for software updates
- When used as an update panel, the »fpControl CP-G« works like a USB removable storage device on which the update files for all updateable system components can be stored
- Several slave panels can be used in one system

### Innovative Generator Control

Innovative, flexible and reliable – these are the attributes of the new generator control from Fischer Panda for "Perfect Power" iSeries generators and "Compact Power" xSeries generators up to 30 kW.

In the age of modern data communications and energy systems, it is more and more important that the generator is able to integrate with an existing control and regulation system. Fischer Panda offers an extremely powerful and user-friendly generator control system:

- "Plug & Play" reduced installation effort
- Modular system easy to expand
- Logging and display of operational data complete control at all times
- Comprehensive event logging long-term service
- Digital panel easy to use and multilingual
- Communications interface integration in other control systems
- Self-test of all functions safe and reliable system
- Automatic start remote control of generator
- Fast control stable energy supply





## Connecting with Higher Level Systems

To make life onboard comfortable, many systems require devices (including generators) that can communicate and share data with each other. Systems can monitor loads and battery levels and start or stop a generator as required. Fischer Panda generators communicate with a wide range of chart plotters and multi-function displays. This makes it easy for skipper to access and display important generator data such as voltage, current, frequency and power. Technicians can also access logging information for diagnostics whilst servicing the generator.

It is possible to connect Fischer Panda generators to the most common chart plotters. Communication is available for RAYMARINE, Garmin, B&G, Lowrance and Simrad. Please check the website: https://knowledgebase.fischerpanda. de for more information.

Via a communication interface Fischer Panda generators can be connected in various ways via CAN communication NMEA2000, J1939 or HTML.

### SAE | 1939 CANBus Module for xControl / iControl

The Fischer Panda FP Bus provides 100 % SAE J1939 functionality. This allows the generator to be integrated into a higher-level control system. A remote start and stop of the generator is possible. All electrical data can be accessed via the bus: voltage, current, frequency and power. Information such as cooling, exhaust and oil temperatures etc. can be monitored.

### NMEA 2000 Module for xControl / iControl

Fischer Panda generators may be connected to the NMEA 2000 plug-andplay communication system using an NMEA adaptor. This simplifies the integration of Fischer Panda generators and other system components onboard allowing an exchange of data, commands and status messages with other compatible devices via a single channel.









# Fischer Panda "Perfect Power" iSeries generators with variable speed

Generators with variable speed for reduced fuel consumption, quiet operation and less exhaust emissions.
Up to 50 % less weight and 30 % space savings when compared to asynchronous generators of the same class

Panda iSeries marine inverter generators with variable speed technology

- 50 Hz 230V
- 50 Hz 400V
- 60 Hz 120V
- 60 Hz 230 V
- 60 Hz 2 x 120 V / 240 V

variable speed - load dependent



230V	Panda 5000i.Neo PMS	Panda 5000i PMS	Panda 8000i PMS	Panda 10000i PMS
(also 1-phase 60 Hz)  400V 3-phase 50 Hz  230V 1-phase 60 Hz  120 V 1-phase 60 Hz (request: 2 x 120 V / 240 V)  Engine speed  Voltage tolerance  Frequency	V 0-4,0*	0-4,0*	0-6,4*	0-8,0*
1-phase 60 Hz  1-phase 60 Hz  1-phase 60 Hz  (request: 2 x 120 V / 240 V)  Engine speed  Voltage tolerance  Frequency	'A 0-5,0*	0-5,0*	0-8,0*	0-10,0*
1-phase 60 Hz  1-phase 60 Hz  1-phase 60 Hz  (request: 2 x 120 V / 240 V)  Engine speed  Voltage tolerance  Frequency	V			
1-phase 60 Hz  1-phase 60 Hz  1-phase 60 Hz  (request: 2 x 120 V / 240 V)  Engine speed  Voltage tolerance  Frequency	'Α			
1-phase 60 Hz (request: 2 x 120 V / 240 V)  Engine speed  Voltage tolerance  Frequency	V		0-6,0*	0-8,0*
1-phase 60 Hz (request: 2 x 120 V / 240 V)  Engine speed  Voltage tolerance  Frequency	'Α		0-7,5*	0-10,0*
(request: 2 x 120 V / 240 V) kV Engine speed rpn Voltage tolerance % Frequency	<b>V</b> 0-4,0*	0-4,0	0-6,0	0-8,0
Voltage tolerance % Frequency	' <b>A</b> 0-5,0*	0-5,0	0-7,5	0-10,0
Frequency	n 2500-3250	2400-2800	2400-2800	2400-2800
	± 3 %	± 3 %	± 3 %	± 3 %
Control	50 Hz ± 0,1 H	z 50 Hz ± 0,1 Hz	50 Hz ± 0,1 Hz	50 Hz ± 0,1 Hz
Control	iControl	iControl	iControl	iControl
Cooling circuits	2	2	2	2
Capsule type	GFK	GFK	GFK	GFK
Sound insulation	3D	3D	3D	3D
Engine manufacturer	Fischer Panda	Kubota	Kubota	Kubota
Engine type	FPE320	EA 300	Z482	Z602
Engine displacement cm	309	309	479	599
Number of cylinders	1	1	2	2
Sound level 7m / 3m / 1m db/	54/64/68	54 / 64 / 68	52 / 62 / 67	52 / 62 / 67
Approx. capsule dimensions mr excl. fittings L x W x H	434 456 519	600 399 406	520 445 545	540 445 555
Approx. weight incl. capsule kg	67 + Inverter 9,7	82 + Inverter 9,7	105 + Inverter 9,7	111 + Inverter 13,5

The data in this publication reflects the technical state at time of print. Due to our policy of continual product development, we reserve the right to alter technical specifications without notice. Dimensions apply for the sound insulation capsule only and do not include latches, fittings etc. Additional room will need to be calculated for the installation to include hoses, cables and capsule mountings. Please confirm current dimensions and weights when ordering. Dimensions and weights are approximate values only.



Panda 15000i-230V PMS	Panda 15000i-400V PMS	Panda 19i PMS	Panda 25i-230V PMS	Panda 25i-400V PMS	Panda 45i PMS	Panda 60i PMS
0-12,0**			0 -20,0***		0-36,0 ***	
0-15,0**			0-25,0***		0-45,0 ***	
	0-12,0*			0 -20,0 ***	0-36,0 ***	0-48,0 ***
	0-15,0*			0-25,0 ***	0-45,0 ***	0-60,0 ***
0-12,0**		0-14.5***	0 -20,0***			
0-15,0**		0-18.1***	0-25,0***			
0-12,0**	0-12,0*	0-14.5***				
0-15,0**	0-15,0*	0-18.1***				
2200-2800	2200-2800	2200-3600	2200-2800	1500-2800	1500-2700	1500-2800
± 3 %	± 3 %	± 3 %	± 3 %	± 3 %	±3 %	±3 %
50 Hz ± 0,1 Hz	50 Hz ± 0,1 Hz	50 Hz ± 0,1 Hz	50 Hz ± 0,1 Hz	50 Hz ± 0,1 Hz	50 Hz ± 0,1 Hz	50 Hz ± 0,1 Hz
iControl	iControl	iControl	iControl	iControl	iControl	iControl
2	2	2	4	4	2	2
GFK	GFK	GFK	GFK	GFK	MPL	MPL
3D	3D	3D	4DS	4DS	4DS	6DS
Kubota	Kubota	Kubota	Kubota	Kubota	Kubota	Hatz
D902	D902	D902	V1505	V1505	V2403T	4H50TIC
898	898	898	1498	1498	2434	1952
3	3	3	4	4	4	4
54 / 64 / 68	54 / 64 / 68	54 / 64 / 68	55 / 60 / 70	55 / 60 / 70	54 / 59 / 69	55 / 60 / 70
650 465 589	650 465 589	650 465 582	840 520 664	840 520 664	1130 660 810	1313 800 870
160 + Inverter 16	160 + Inverter 21	162 + Inverter 21	230 + Inverter 19	230 + Inverter 39	545	670
NOTE: Feeting	arter generators perform	and a sector of the sector of				

NOTE: For inverter generators - performance is calculated with :

\*) cosPhi factor = 0,8 up to 40°C ambient temperature, otherwise calculate with a factor 1 up to 50°C.

\*\*) cosPhi factor = 0,8 up to 40°C ambient temperature, otherwise calculate with a factor 1 up to 40°C (air-cooling. Other temperatures available on request) cosPhi factor = 0,8 up to 50°C ambient temperature, otherwise calculate with a factor 1 up to 50°C (water-cooling)

\*\*\*) cosPhi factor = 0,8 up to 50°C ambient temperature, otherwise calculate with a factor 1 up to 50°C (water-cooling)

# Fischer Panda "Compact Power" generators

Suitable for applications requiring continuous power and high starting capabilities with a very stable voltage supply

3600 rpm - 60 Hz - 120 / 240V 3600 rpm - 60 Hz - 208V AC Compact Power

Marine generators from Panda 7 Mini with voltage regulation and voltage tolerance ±3V

• 3000 rpm - 50 Hz - 230V

• 3000 rpm - 50 Hz - 400V

Model			Panda 4000s.Neo PMS	Panda 5K PMS	Panda 7 Mini PMS	Panda 8000x PMS	Panda 8 Mini PMS	Panda 10000x PMS
· (*	⊋ 230V	kW	3.4			6.8		8.0
nance	1-phase 50 Hz	kVA	4.0			8.0		9.4
Nominal performance*)	400V	kW				6.8		8.0
al pe	3-phase 50 Hz	kVA				8.0		9.4
omir	120 V on request 1-phase 60 Hz	kW		4,0	6.0		7.5	
Z	(request : 2 x 120 V / 240 V)	kVA		4,7	6.0		7.5	
Engi	ne speed	rpm	3000	3600	3600	3000	3600	3000
Volt	age tolerance		±5 %	±5 %	±3 V	±3 V	±3 V	±3 V
Con	trol		-	-	VCS	xControl	VCS	xControl
Coo	ling circuits		2	2	2	2	2	2
Сар	sule type		GFK	GFK	GFK	GFK	GFK	GFK
Sou	nd insulation		3D	3D	3D	3D	3D	3D
Engi	ne manufacturer		Fischer Panda	Kubota	Kubota	Kubota	Kubota	Kubota
Engi	ne type		FPE320	Z482	Z482	Z482	Z482	Z602
Engi	ne displacement		298	479	479	479	479	599
Nun	nber of cylinders		1	2	2	2	2	2
Sou	nd level 7m / 3m / 1m	dbA	54 / 64 / 69	52 / 62 / 67	52 / 62 / 67	52 / 62 / 67	53 / 63 / 68	52 / 62 / 67
dim	rox. capsule ensions . fittings L x W x H	mm	550 450 518	540 445 554	595 445 555	595 445 555	595 445 555	650 445 570

The data in this publication reflects the technical state at time of print. Due to our policy of continual product development, we reserve the right to alter technical specifications without notice. Dimensions apply for the sound insulation capsule only and do not include latches, fittings etc. Additional room will need to be calculated for the installation to include hoses, cables and capsule mountings. Please confirm current dimensions and weights when ordering.

164

163

Approx. weight incl. capsule





Panda 12000x PMS	Panda 12 Mini PMS	Panda 15000x PMS	Panda 18x PMS	Panda 24x PMS	Panda 30x PMS	Panda 30lCx PMS
10.2		12.7	15.3	20.4	25.5	27
12.0		15.0	18.0	24	30	31.7
10.2		12.7	15.3	20.4	25.5	27
12.0		15.0	18.0	24	30	31.7
	11.5					
	11.5					
3000	3600	3000	3000	3000	3000	3000
±3 V	±3 V	±3 V	±3 V	±3 V	±3 V	±3 V
xControl	VCS	xControl	xControl	xControl	xControl	xControl
2	2	2	2	2	2	2
GFK	GFK	GFK	GFK	GFK	GFK	GFK
3D	3D	3D	3D	3D	3D	3D
Kubota	Kubota	Kubota	Kubota	Kubota	Kubota	Kubota
D722	D722	D902	D1105	V1505	V1505T	V1505T IC
719	719	898	1123	1498	1498	1498
3	3	3	3	4	4	4
53 / 63 / 67	54 / 64 / 68	54 / 64 / 68	55 / 65 / 69	55 / 65 / 69	55 / 65 / 69	55 / 65 / 69
705 450 590	705 450 587	740 480 600	832 517 620	1010 515 674	1010 515 674	1010 515 674
195	195	248	297	355	403	403

NOTE: \*) For asynchronous generators up to and including P15000: the KVA is calculated with cosPhi = 0.85 for a short starting performance of inductive consumers. Otherwise it should be calculated with a factor of 1. Generators above and including Panda 16 with an optional start performance with compensation or starting-current booster are calculated with cosPhi = 0.85 otherwise it should be calculated with a factor of 1.

# Fischer Panda "Hybrid Power" DC generators

The ideal battery-charging generators for battery systems which may be required to power larger consumers for short periods during the day.

Hybrid Power

### Panda AGT-DC marine generators

- 12 V / 24 V / 48 V
- (other voltages available on request)

Model		AGT-DC 4000-12V PMS	AGT-DC 4000-24V PMS	AGT-DC 6000-24V PMS	AGT-DC 8000-24V PMS
Continuous performance 1)	kW	3.2	3.2	4.8	6.4
Nominal voltage	V	12	24	24	24
Constant current rate	А	220	110	170	220
Engine speed	rpm	2400-3000	2400-3000	2400-3200	2200-2600
Control		<b>₽</b> fpControl	<b>₽</b> fpControl	<b>₽</b> ,fpControl	<b>₽</b> fpControl
Cooling circuits		2	2	2	2
Sound insulation		GFK	GFK	GFK	GFK
Capsule type		3D	3D	3D	3D
Engine manufacturer		Kubota	Kubota	Kubota	Kubota
Engine type		EA300	EA300	Z482	D722
Engine displacement	cm³	309	309	479	719
Cylinders		1	1	2	3
Sound level 7 m / 3 m / 1 m	dbA	54/64/68	54/64/68	53/63/68	53 / 63 / 68
Approx. capsule dimensions excl. fittings L x W x H	mm	598 398 410	598 398 410	560 510 584	660 515 594
Approx. weight incl. capsule	kg	90	90	139	160

The data in this publication reflects the technical state at time of print. Due to our policy of continual product development, we reserve the right to alter technical specifications without notice

Dimensions apply for the sound insulation capsule only and do not include latches, fittings etc. Additional room will need to be calculated for the installation to include hoses, cables and capsule mountings.



AGT-DC	AGT-DC	AGT-DC	AGT-DC	AGT-DC	AGT-DC
10000-48V	11000-48V	13000-48V	15000-48V	18000-48V	22000-48V
PMS	PMS	PMS	PMS	PMS	PMS
9.1	10.9	12.7	15.6	17.9	21.9

### 12 V - 400 V versions available. Current dependent upon voltage

2300-2900	2300-2900	2400-3000	2400-3000	2400-3000	2400-3000
VCS	<b>₽</b> fpControl	<b>₽</b> fpControl	<b>₽</b> fpControl	<b>₽</b> fpControl	<b>₽</b> ,fpControl
2	2	2	2	2	2
GFK	GFK	GFK	GFK	GFK	GFK
3D	3D	3D	3D	3D	4DS
Kubota	Kubota	Kubota	Kubota	Kubota	Kubota
D722	D902	D1105	D1305	V1505	V1505T
719	898	1123	1261	1498	1498
3	3	3	3	4	4
53 / 63 / 67	54 / 64 / 68	55 / 65 / 69	55 / 65 / 69	55 / 65 / 69	55 / 65 / 69
660 515 594	660 580 616	760 515 613	825 510 658	870 540 675	960 570 680
160	170	226	250	265	350

<sup>&</sup>lt;sup>1)</sup>The performance of an AGT-DC generator must be limited to the constant performance when batteries are used.

# Fischer Panda "Hybrid Power" DC generators with variable speed

The Fischer Panda *variable-speed* Hybrid DC generators have been especially designed for electric propulsion on board. These generators are compact, quiet, powerful and economical. They are characterized by their modern , innovative and electronic regulated hybrid charger which allows a wide RPM range at constant voltage. This technology is a further step into green motion of electric propulsion.

Opposite to the conventional ship's engine where the propeller is attached mechanically, the independency between RPM and output power of the *variable-speed* Hybrid DC generator enables the engine to run on the required propeller power. This allows significant fuel savings especially at both low and medium loads.

The *variable-speed* Hybrid DC generator is available in various output voltages up to a current of 300 A and an output power of up to 100 kW

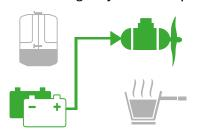
An autostart function prevents the batteries from being drained. A CAN bus connection transfers and receives information from a ship's control system.

The new Fischer Panda "super silent" *variable-speed* Hybrid DC generator provides you the comfort for nearly endless electrical cruising (if required).

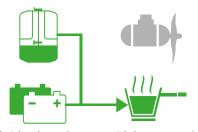
### Variable-speed Hybrid DC generators feature:

- Small size and low weight- compact installation
- Highly efficient maximum energy
- Variable speed load–dependent
- Easy to install no forced-air circulation required in machine room
- Environmentally friendly low fuel consumption
- Digital display up to date all the time

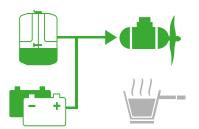
#### The multi-usage of your electric propulsion system allows:



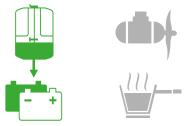
Electric cruising with battery only



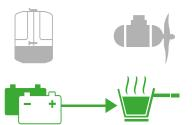
Hybrid onboard power with battery and generator ( high power demand )



Hybrid cruising with battery and generator



Battery charging with generator



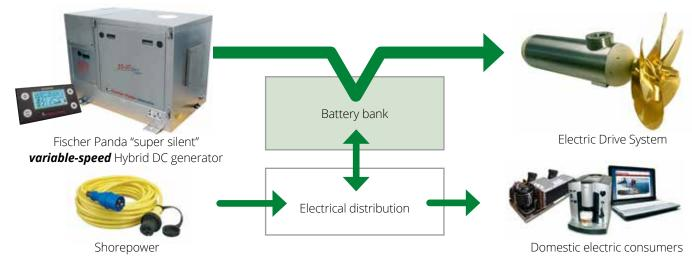
Silent onboard power with battery only for your appliances








Emergency mode - generator cruising without batteries









The Fischer Panda generator control system provides information about generator and electrical system:

- · Temperature data
- · Generator power
- Power into or from the battery
- Electric propulsion power
- Remaining runtime of the batteries\*

\*) Information provided by the Battery Management System (BMS)



<sup>\*\*</sup> max current depending on the output power and voltage

<sup>1)</sup> Sound levels are preliminary levels only. Fischer Panda GmbH reserves the right to alter technical specifications without prior notice.



## Load transfer for Fischer Panda generators with xControl


### "Plug and play" load switching using xControl

The xControl PD-A (Parallel Device) module allows two Fischer Panda xControl AC generators to be connected in parallel. Electrical loads can be switched from one generator to another (uninterrupted) or their outputs can be combined (load sharing).

The PD-A is connected to each generator's data bus. The generators are set to "parallel-mode" via the xControl display menu. The PD-A monitors boths generators and synchronises their output. The load is switched from one generator to the other when their outputs are synchronised. Both single and three phase generators can be connected in parallel using the PD-A module.



All generators with xControl can operate in parallel





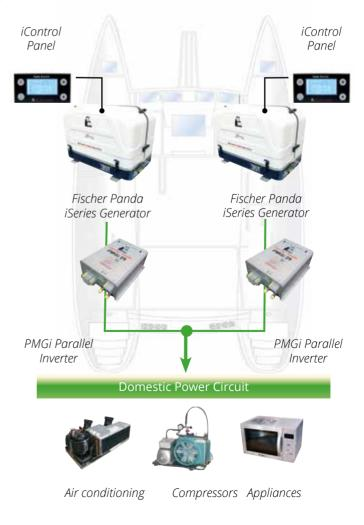
Fischer Panda Parallel "iSeries" generators

# High performance solution for even more comfort and safety

Optional available parallel inverters can be used to easily connect several iSeries generators of different types in parallel. Extra cables or additional cabinets are not required. Each generator is fully independent and can be individually operated.

- Multiple generators can be easily connected in parallel - even if they have different outputs using "parallel" inverters (optional).
- Load-Sharing: both generators are equally loaded when operating in parallel.
- Ideal for applications such as multihulls which may benefit from installing various smaller generators to Improve weight distribution.







### Fischer Panda Warranty Plus

### More security and peace of mind with your Fischer Panda generator

### What is the extended Fischer Panda Guarantee?

The extended Fischer Panda Guarantee\*\*) is a component of the generator warranty. Once accepted, it applies up to the first inspection/interval service and extends thereafter automatically up to the respective next inspection/interval service at a Fischer Panda Service Partner but not beyond the specified date on the certificate of guarantee.\*

# Fischer Panda generators are issued with a Basic Guarantee.

The Basic Guarantee\*\*) is free of charge for you and applies generally from the date of delivery by Fischer Panda provided that regular and proven maintenance with original Fischer Panda parts has been carried out.\*

**Commercial usage** 1 year or 1000 operation hours <sup>1)</sup> **Private usage** 2 years or 1000 operation hours <sup>1)</sup>

The Basic Guarantee\*\*) also provides for an additional 5 years from the delivery date for electrical parts of asynchronous generators (stator with winding, alternator housing, sealing and all water-bearing parts). This extended warranty covers damage caused by cooling water to the above mentioned parts. An additional 10 years' guarantee on the rotor from the date of delivery is also included.\*

### Warranty Pack 1000\*\*)

If your Fischer Panda generator has been installed and commissioned by an official Fischer Panda Partner and the installation is confirmed by sending the commissioning protocol to Fischer Panda GmbH Germany, a 1000 Plus Warranty can be applied for. This is free of charge and extends the Basic Guarantee by 3 years or max. 1000 operation hours. 1)\*

#### Warranty Packs 1250 and 1500\*\*)

These additional warranty packs can be arranged with the purchase of the generator to provide cover for generators which will be used for longer operational periods.\*

Options for buyers of Fischer Panda generators whereby the previous owners did not follow the specified service intervals.

Under certain circumstances, a "1250 Refit" warranty may be considered and granted for owners of a used Fischer Panda Generator



<sup>\*)</sup> Please consult the Fischer Panda Warranty Plus for the exact requirements and conditions for Extended Warranty, Guarantee and Warranty packs. Furthermore, the general Guarantee Conditions for mobile and stationary Fischer Panda generators apply.

<sup>\*\*)</sup> The above listed guarantee / warranty packages are only available for Fischer Panda marine und commercial vehicle generators.

<sup>1)</sup> Whichever comes first.

### Installation and custom services by Fischer Panda

#### Installation kits

Fischer Panda supplies installation kits with all the necessary cables, hoses, connection pieces and accessories to ensure that the system can be correctly installed in a yacht's engine room, catamaran's hull or inside a vehicle. This even includes specific hose and cable lengths.



### Powerful energy systems

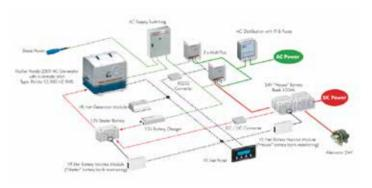
Fischer Panda marine generators form the backbone of our intelligent and innovative system solutions. These ensure you have sufficient energy even when there is no shore power connection available. It is possible to enhance an existing installation and interface with the yacht"s control system.





### Custom services for special requirements

Fischer Panda offers a wide range of services for customising and adapting generators for use with special equipments and commercial applications. This includes electric-magnetic hydraulic couplings to drive mechanical hydraulic pumps and mounting slides to access the generator for service purposes.



### Service and support for Fischer Panda customers

#### Service kits

Fischer Panda Service Kits include only original spare parts which meet their required specifications. The service kits are suited for the type of servicing normally carried out by workshops. Fischer Panda Service Plus Kits include only the original spare parts which meet their required specifications and all the relevant spare parts for the first 600 h service intervals. Service Plus kits are supplied in a handy plastic box so all the items are protected while storing.



### Fischer Panda SOS-24/7 hotline

In case of a generator failure or urgent enquiries of any kind outside our normal business hours you can ring the Fischer Panda switchboard on +49 5254 9202-767 (SOS on a key-operated telephone). Please leave your name, number and the purpose of your call on the answerphone/voice mail. This customer service is operated around the clock by employees at Fischer Panda.



### **Global Service Directory**

With a coordinated network of distributors, dealers and service stations, Fischer Panda has trained specialists and a worldwide dealer network ready to help, advise and recommend the best service station depending on your location of your vehicle or yacht. They will also be able to organise and coordinate resources and parts so we can provide you with the best service - wherever you are.







Fischer Panda UK Ltd. 17 Blackmoor Road, Ebblake Estate, Verwood Dorset. BH31 6AX

Tel.: 01202 820 840 Fax: 01202 810 082

Email: info@fischerpanda.co.uk Web: www.fischerpanda.co.uk







### Disclaimer:

The information contained here is to the best of our knowledge accurate at the date of publication. Please note that the data in this publication reflects the technical state at time of print. Dimensions apply for the sound insulation capsule only and do not include latches or fittings etc. Additional room will need to be calculated for the installation to include hoses, cables and capsule mountings. Additional components or alternators may also affect capsule dimensions. Due to our policy of continual product development, we reserve the right to alter technical specifications without notice. All performance data relates to air and water temperatures of 20 °C. Performance reduction (approx. 1 % per 100 m height and approximately 2 % per 5 °C air temperature and approximately 1 % per 1 °C water temperature above 20 °C)

Stand: 1-2023